

# Comparison of INCO FTC & Aristo FTC

# INCO – FTC (Grand Neo 400)

	INCO FTC	
Module Dimension (Min & Max in mm)	Height - 2400 to 3100 Width - 1500 to 2400 Depth - 600 (NS is also provided from 580 to 650)	Height - 27 Width - 15 Depth - 60 from 580 to
Space Utilization	Since the door height can be provided till 3100mm space can be utilized better	Door heigh 2850mm, t covered wi gypsum
Sliding shutter colour combination	All the INCO offerings laminate materials are applicable for the door	Only aristo applicable
Sliding profile finish	Dark Champagne	Gold, white jupiter, bla
Installation	Material procurement & installation are done by inhouse team	Dependen installation
Sliding Track	The track are mounted in between the carcass. The bottom track is mounted to the bottom panel hence there will be less chances of dust accumulation in the track	The botton floor, Henc dust accur which effeo
Cost	INCO FTC hardware is comparatively lesser than aristo	Aristo FTC

### **ARISTO FTC**

2700 to 2850 500 to 2370 00 (NS is also provided to 600)

oht can be provided till the remaining space to be with wooden boxing or

to offered materials are e for the door

ite, pearl grey, champagne, ack & mercury

ncy from the aristo team for

om track is mounted to the nee there will be chances of umulations in the track ects the sliders


C hardware is expensive



# INCO – FTC (Grand Neo 400) - Construction



### **INCO FTC - Top & Bottom Profile**



# **Specifications:**

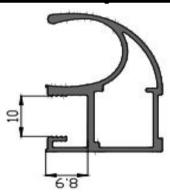
Handle Type: C Handle Profile All the profiles are in Dark champagne

### **Inner Dimension Calculation:**

If 600 is Carcass depth internal space will be 460mm, \*600 (carcass depth)-110 (Clear space for sliding mechanism)-30 (back panel) = 460 (Internal depth)

Shutter Height : Inside cabinet height - 42



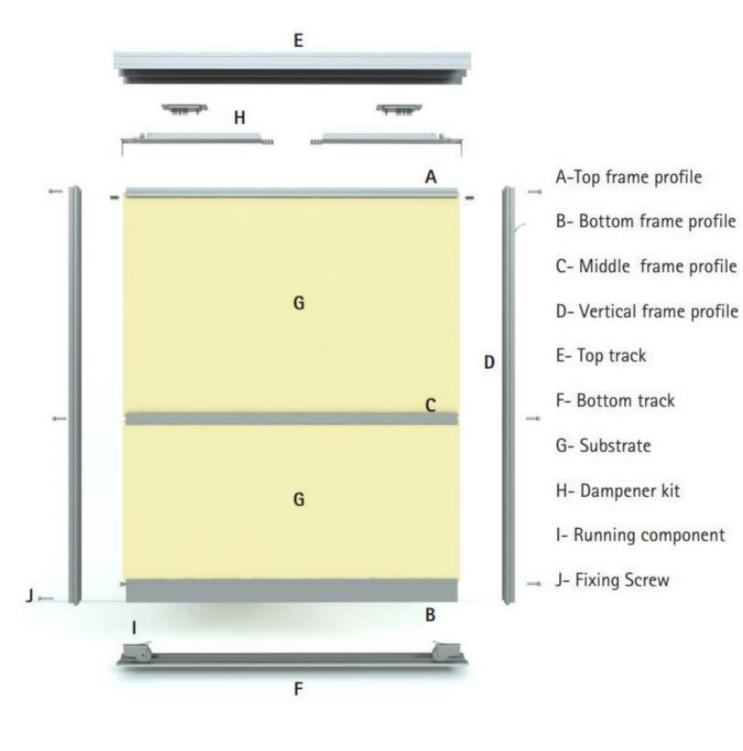


# <u>C - Handle profile</u>



# **INCO - FTC**

# **GRANT NEO 400 READY – Concept Overview**



- Grant 400 Neo Ready is a revolutionary concept of providing customized ready made shutter for wardrobes at door step.
- Customization ranges from selection of Handles, Finishes, Partitioning & Substrates matching one's tastes & preferences.
- The system sets new standards in terms of assurance of quality and practical convenience of installation.

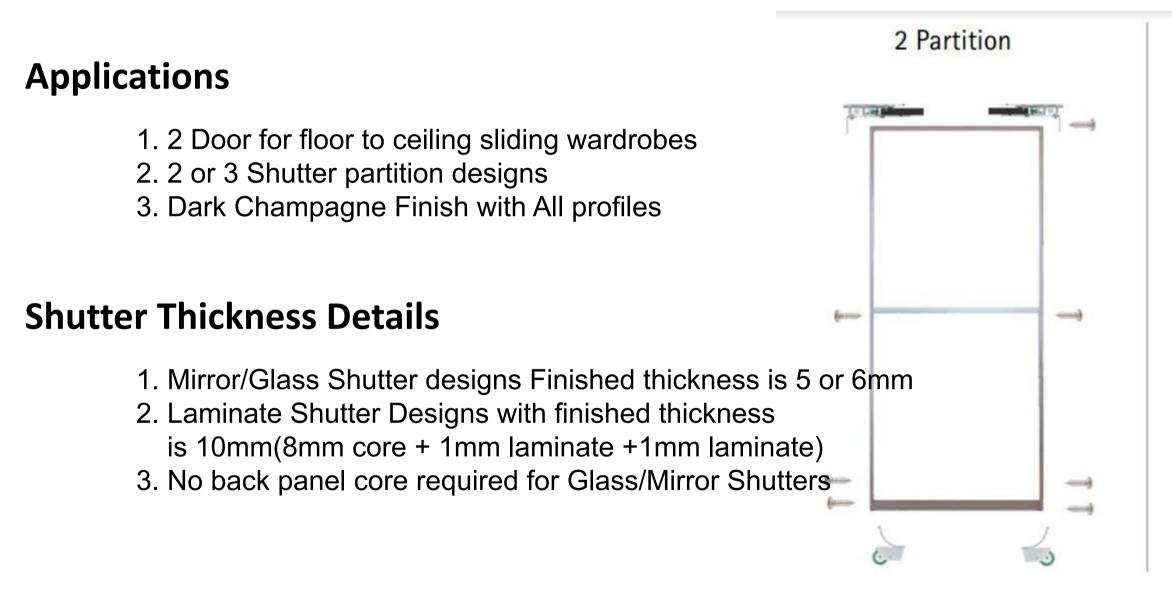


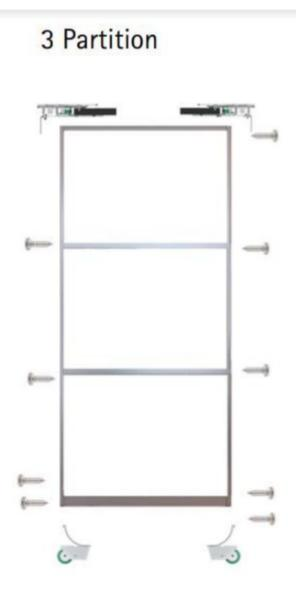


# INCO – GRANT NEO 400 READY - Features & Applications

### **Unique Features**

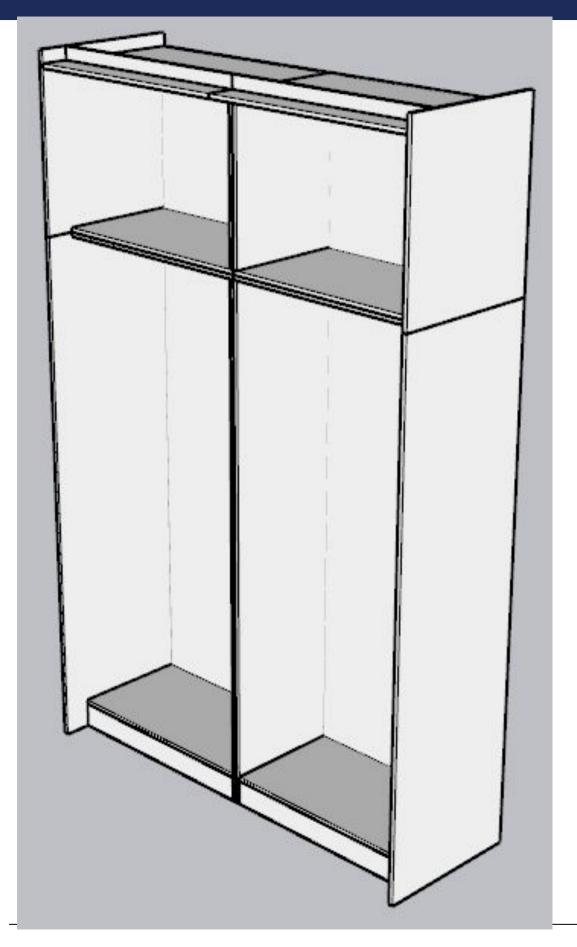
- 1. Ready to Assembly retro-Fittable floor to ceiling sliding wardrobes
- 2. Soft Close & Opening for Wardrobes
- 3. Customizable substrate using Glass/laminates panels







# Aristo - FTC Construction



### **Aristo FTC - Top & Bottom Profile**





Top door frame

# **Specifications:**

Handle Type: C Handle Profile

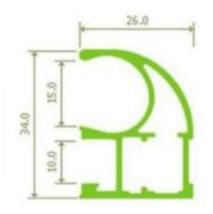
### **Inner Dimension Calculation:**

If 600 is Carcass depth internal space will be 460mm, \*600 (carcass depth)-110 (Clear space for sliding mechanism)-30 (back panel) = 460 (Internal depth)



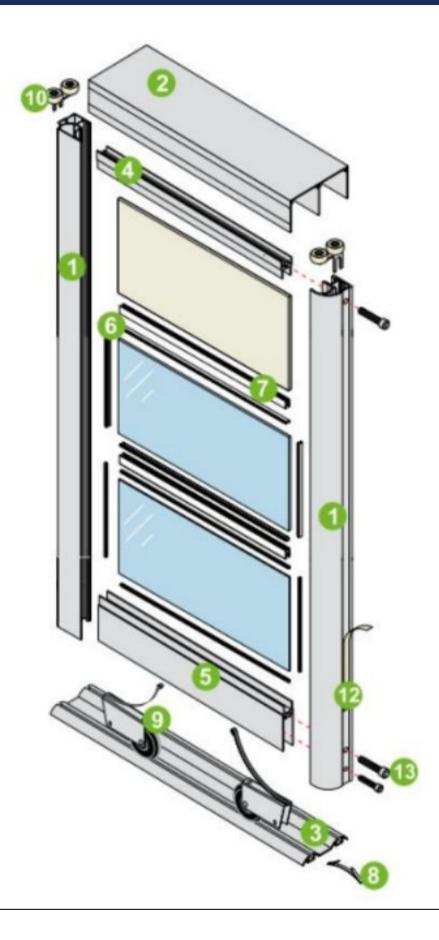


### <u>C - Handle profile</u>

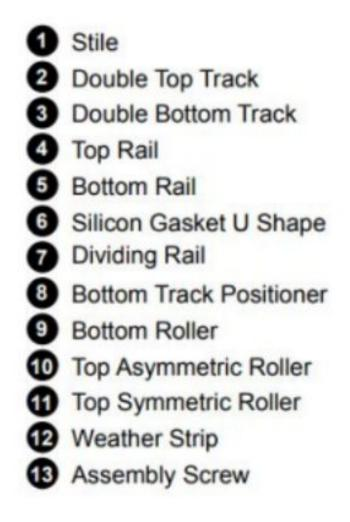




# Aristo - FTC



A Floor-To-Ceiling Wardrobe With Sliding Shutters It Has Customizable Internals. Many Material Options Are Available For Shutters. Lofts Will Be Hidden Behind The Shutters. No Need To Build Separate shutters For Loft. Ideal For Large Spaces And Works Well In Small Spaces Also Currently, we are offering Aristo-Profiles for our Floor To Ceiling Wardrobes.





### **Unique Features**

- 1. Ready to Assembly retro- Fittable floor to ceiling sliding wardrobes
- 2. Soft Close & Opening for Wardrobes
- 3. Customizable substrate using Glass/laminates panels

### **Applications**

- 1. 2 Door & 3 Door for floor to ceiling sliding wardrobes
- 2. More than 3 partition designs
- 3. We have gold, white, pearl grey, champagne, jupiter, black & mercury





Thank You

# 

- \_\_\_\_\_